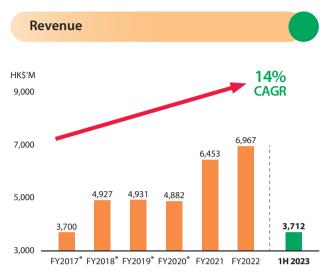
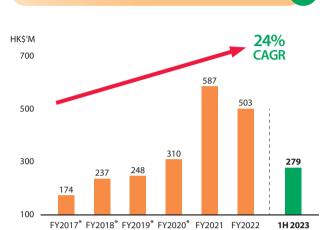
## Outstanding Achievements

#### **Growth Trends**



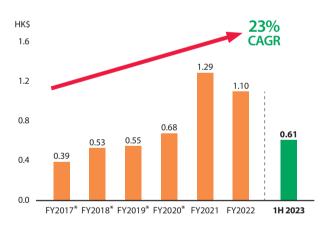
Through organic growth and acquisitions, consolidated revenue grew by more than 80% from FY2017 to FY2022.



**Profit Attributable to Shareholders** 

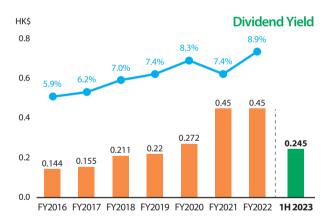
Compared with FY2017, consolidated profit attributable to shareholders for FY2022 nearly tripled.

#### **Earnings per Share**



Earnings per share surged more than 180% from FY2017 to FY2022.

#### **Dividends per Share**



Compared with FY2016, dividends per share for FY2022 more than tripled and was maintained at a stable dividend payout ratio of about 40%.

<sup>\*</sup> Reported figures per respective years' published annual results without including subsequent restatements caused by business acquisitions.

### **Outstanding Achievements**

## **Operational Performance**



New and Renewed Contracts\*

12 Contracts

HK\$143 million

**Remaining Works** 

HK\$1,123 million

**City Essential Services** 



**New and Renewed Contracts**\*

183 Contracts

HK\$1,579 million

**Remaining Works** 

HK\$4,945 million

**E&M Services** 



**New and Renewed Contracts\*** 

18 Contracts

HK\$2,803 million

**Remaining Works** 

HK\$6,690 million

## **Environmental, Social and Governance**

# Loyal and Stable Workforce

(As at 31 December 2022)

**Number of Staff** 

20,873

(1,662 as at 30 June 2016)



# **Environmental Targets**

(FY2023 vs FY2022)

Fuel

Consumption

**▼**1%

**Electricity Consumption** 

**1.5%** 

Paper Procured

**▼ 2**%

# People Development and Corporate Social Responsibility

(Six months ended 31 December 2022)

**Total Training Hours Attended by Staff** 

30,424

**Total Volunteer Service Hours** 

766

Number of Volunteering Participants

444

<sup>\*</sup> With net contract sum not less than HK\$1 million for each contract.